



While waiting for 10am – Week 7

### How do you rebid as Responder with this hand?

All non-vulnerable. You are {W}.


{W}	{E}	{S}	$\{W\}$	{N}
<b>★</b> 4	1H	Р	2C	Р
<b>♥</b> Q76	2D	Р	?	

- ♦ KQ94
- ♣ A7654

### ♣♥❖

# U3A Intermediate Bridge 2024-25

Week 7 Welcome



Steve Bailey





While waiting for 10am – Week 7

### How do you rebid as Responder with this hand?

All non-vulnerable. You are {W}.

{W}	{E}	{S}	$\{W\}$	{N}
<b>♦</b> 4	1H	Р	2C	Р
<b>♥</b> Q76	2D	Р	?	

- ♦ KQ94
- ♣ A7654

What does {W} know?

#### **♣♦**♥♠



### While waiting for 10am – Week 7

### How do you rebid as Responder with this hand?

All non-vulnerable. You are {W}.

{W}	{ <b>E</b> }	{S}	$\{W\}$	{N}
<b>★</b> 4	1H	Р	2C	Р
<b>♥</b> Q76	2D	Р	?	

- ♦ KQ94
- ♣ A7654

What does {W} know?

{E} has L5+H, L4+D and 12..19Pts.

{W} has a H fit and a D fit, so a double fit. Therefore re-evaluate hand. (Initial evaluation was 11hcp, 12Pts (+1 L5C).)

12Pts + 3(L1S, 135) = 15Pts.

Jointly 15Pts + 12+Pts = 27+ JPts. Enough for Game.

#### **\*\*\***

### U3A Intermediate Bridge 2024-25

### While waiting for 10am – Week 7

### How do you rebid as Responder with this hand?

All non-vulnerable. You are {W}.

{W}	{E}	{S}	$\{W\}$	{N}
<b>♠</b> 4	1H	Р	2C	Р
<b>♥</b> Q76	2D	Р	?	

- ♦ KQ94
- ♣ A7654

{W} has a H fit and a D fit, so a double fit.

Jointly 15Pts + 12+Pts = 27+ JPts. Enough for Game.

2S as Fourth Suit Forcing is possible to get more info and say we are going to game.

But why not just bid the better game of two fits: 4H or 5D. #4H.

(Don't bid 3H. {E} may pass if only 12 Pts. Go straight to game to say "this far and no further".)





### Last Week's Tournament

Tournament is a fancy way of writing "a normal session" at a Duplicate PAIRS bridge club. But we did have kids' party trophies as an award for first place!

#### The pairs

NI/E	<b>-</b>		
IN/E	S/W	Rank	%
PaG	VCW	(1)	63.3%
LBS	MK	(2)	54.2%
GL	AL	(3)	51.7%
AG	PN	(4)	50.9%
RF	SW	(5)	50.7%
ΑE	ST	(6)	46.7%
JR	CR	(7)	43.4%
DC	PeG	(8)	39.1%
	PaG LBS GL AG RF AE JR	GL AL AG PN RF SW AE ST JR CR	PaG VCW (1) LBS MK (2) GL AL (3) AG PN (4) RF SW (5) AE ST (6) JR CR (7)

#### The event

5 rounds of 2 boards per round from 12 boards.

All 12 boards were shuffled and dealt by the players just before the session began.

Both {EW} and {NS} moved.

#### **♣♥♥**♠



### Week 7 Opening leads

This week we will watch Part 1 of Bernard Magee's free covid seminars on Opening leads. Each is about 20 minutes. There are four of them.

#### They are:

- BMOS~003\_OpeningLeads-Part1(Level)
   https://www.youtube.com/watch?v=uEBVN\_tsNG0
- BMOS~004\_OpeningLeads-Part2(Suit)
   https://www.youtube.com/watch?v=B7MuF67nFlw
- BMOS~005\_OpeningLeads-Part3
   https://www.youtube.com/watch?v=cXcjvcE7pjk
- BMOS~006\_OpeningLeads-Part4+FrozenSuits https://www.youtube.com/watch?v=45doevBNBPY



### Week 7 Play

### **Play**

Play as if "Duplicate Pairs".

{NS} have the pair number of their table, {N} has his back to the stage. {EW} have the pair number of their table plus 8.

Play boards in sequence. Have an incoming pile and an outgoing pile. Pass outgoing to next lower numbered table – Table 1 to highest table.

Some boards have instructions on card. The appropriate people should read each card at the time it says and follow its instructions.

If you play a board twice, record the second play on the traveller using your pair numbers PLUS TEN (eg 1 v 9 becomes 11 v 19)

If you wish to fill in a personal results card, they are available here. They are commonly used at duplicate clubs.

Don't forget to describe partner's bids and plays to the table.


Any questions?

Tea / coffee & biscuit. (25p)

**PLAY** 



Week 7



The end

Week 7 set hand references follow.



### Week 7 Set hands

#### Set hand sources

AR:BL~OL Andrew Robson: Bridge Lessons ~ Opening Lead

BM:LQ Bernard Magee: Lead Quiz

PM:WWPYC Paul Mendelson: Winning Ways to Play Your Cards

PM:RWPB Paul Mendelson: Right Way to Play Bridge

BMOS~nnn Bernard Magee Online Seminar ~ nnn

Note that these set hands are designed to fail.

If the defenders get it wrong, then declarer will get a good score (typically contract making).

If the defenders get it right, then declarer's score will be worse, often just by one trick.

So bad defence will allow say 4S=, whilst good defence limits declarer to 4S-1.

There is one board where the results are 3NT+2 or 3NT+1.

After their auction, each table was asked to play using the **reference auction**.



### Week 7 Set hands

#### Set hand abbreviations

Bd Board Number of the board. Rarely may include a colour!

Eg 5red or 5blue.

Dlr Dealer (NESW).

Vul Vulnerability (None NS EW All).

Rotn Rotation Defined by one card, usually A♠.

Mostly different to source publication.

Dcl Declarer (NESW)

OL Opening Lead

Trk Tricks (0..13)

NS# EW# Score for NS or EW

NS% EW% Percentage of NS and EW

Ref Reference result (Sometimes there may be more than one)

Blue results as played.

Red results are reference results.



### Week 7 Set hands

Bo	d Dir	Vul	Source	Rotn
1	Ν	None	AR:BL~OL#1	A <b></b> ♠=N

NS	SEW	Contra	ct Dc	IOL	Trk	NS#	EW#	NS%	EW%
1	9	4S-1	S	3C	9	_	50	33%	67%
2	10	4S-1	S	8C	9	_	50	33%	67%
3	11	4S+2	S	6D	12	480	_	100%	0%
Re	ef	4S-1	S	KH	9	_	50	33%	67%

Note that each row in the per-cent columns adds to 100%. Note that each per-cent column adds to (4rows \* 50%) = 200%.

This is a suit contract and the best bookish lead is top of an honour headed sequence of 2+ cards. Here {W} has H:KQxx, so lead KH.

The 3C and 8C are poor leads as they both **underlead AC**, don't do that. 6D is top of a doubleton and is rarely a good lead.



### Week 7 Set hands

<b>Bd Dlr</b>	Vul	Source	Rotn
3 S	EW	BM:LQ#187	A <b>≜</b> =S

<b>NSEW</b>		Contract Dcl OL			Trk NS#		EW#	NS%	EW%	
1	9	3NT-1	N	5C	8	_	50	17%	83%	
2	10	3NT=	N	AC	9	400	-	83%	17%	
3	11	3NT=	N	??	9	400	-	83%	17%	
Re	ef	3NT-1	Ν	3H	8	_	50	17%	83%	

At each table, one pair beat  $2\frac{1}{2}$  out of the other 3 pairs.  $100 * (2\frac{1}{2} / 3) = 83\%$ 

The travellers for table 3 were confused about the opening lead card. One said ?C, three said 6C (impossible as not held by {W}). I leave that field undefined (??).

This contract was NT, so to lead top of an honour headed sequence requires 3 cards. C only has C:AKxxx. H is the unbid suit, so lead 4<sup>th</sup> highest to 1+ honours, hoping it isn't a frozen suit (*to be covered later*).



### Week 7 Set hands

<b>Bd Dlr</b>	Vul	Source	Rotn
4 W	All	PM:WWPYC#34	A <b></b> •=E

N:	SEW	Contra	ct Dc	IOL	Trk	NS#	EW#	NS%	EW%
1	9	4S-1	Ε	2H	9	100	-	75%	25%
2	10	4S=	Ε	KH	10	_	420	0%	100%
Re	ef	4S-1	Ε	KH	9	100	_	75%	25%



### Week 7 Set hands

<b>Bd Dlr</b>	Vul	Source	Rotn
5 N	NS	PM:WWPYC#35	A <b>≜</b> =S

<b>NSEW</b>		Contract Dcl OL			Trk NS#		EW#	NS%	EW%
1	9	3H-1	N	<b>9S</b>	8	_	100	33%	67%
2	10	4H-1	N	9C	9	-	100	33%	67%
3	11	4H=	N	JC	10	620	_	100%	0%
Ref		4H-1	Ν	JC	9	_	100	33%	67%

It is normal to lead top of a sequence. With C:JT9x, lead JC rather than 9C. The value of the lead is the same as here JC = 10C = 9C.

9S: Top of a doubleton is generally a poor lead.



### Week 7 Set hands

<b>Bd Dlr</b>	Vul	Source	Rotn
6 E	EW	pm:rwpbPG187	A <b>∳</b> =N

NSEW	Contract Dcl OL			Trk NS#		EW#	NS%	EW%
3 11	<b>2S-1</b>	Е	QH	7	100	-	50%	50%
Ref	2S-1	Ε	QH	7	100	_	50%	50%

Only 1 table played this, but it looks like it was played correctly. :-)



### Week 7 Set hands

<b>Bd Dlr</b>	Vul	Source	Rotn
7 S	All	BMOS~006#6 var	A <b>♠</b> =S

<b>NSEW</b>	Contract Dcl OL			Trk NS#		EW#	NS%	EW%
3 11	3NT+2	S	<b>4S</b>	11	660	_	100%	0%
Ref	3NT+1	S	2H	10	630	_	0%	100%

The variation was to swap 9D & 10D. This ensured the formulaic method of determining "Points" we use gave the same answer as the original video.


At the table this board is a "defenders fail". They allowed declarer the extra trick.

In the video, the opening lead was the honour 10H (because the 9H is with it). But the book rules say you need a sequence of 3 against NT. Hence we used 2H, low to 1+ honour. It actually seems to play out the same. The S lead was from a frozen suit (*to be covered later*).

♣♥♥♠

# U3A Intermediate Bridge 2024-25

Week 7



The very end